

SKYWARD FAMILY ACCESS Family Access

Orange County Public Schools

Contents

١.

Ov	erview of Family Access	3
Α.	Home Page	3
В.	District Links	4
C.	Online Forms	5
D.	Calendar	16
Ε.	Gradebook	17
F.	Attendance	17
G.	Student Info	18
Н.	Schedule	19
I.	Discipline	19
J.	Test Scores	
К.	Student Services	
L.	Graduation Requirements	21
M.	Academic History	22
N.	Portfolio	23
0.	Health Information	
Ρ.	Login History	24



Skyward Family Access Family Guide

I. Overview of Family Access

The *Family Access* Portal is created and maintained for families to view students' educational progress. The portal provides demographic information, schedule, assignments, calendar events, grades, attendance, discipline, test scores, and graduation requirements. Families will be able to view student details and monitor progress.

Login Process

To access the *Family Access* portal, parents/guardians will first need to register for a LaunchPad account. Once an account is established in LaunchPad, parents/guardians can then access *Family Access* by clicking on the Skyward icon. Please refer to the Skyward Family Access documentation. This documentation is located on the OCPS website > Current Families > Skyward Information > Documentation > Skyward Family Access document. Families can access the documentation here.

	Family	Access	3	My Account Email History Exit
ŚŔŸWARD°	All Stu	lents		
0	J	sents	You have unread messages	Upcoming Events
	0		6	Sun Sep 13, 2020
Online Forms		An Onlin	e Form is now available to fill out	PROGRESS REPORT 1 Ends
Calendar			rice Refusal Form is now available to fill out at Boone HS, yet has not been d for Olivia. It is due by 08-31-2021.	
Gradebook			nline Form for O	Sun Sep 13, 2020
Attendance			rice Refusal Form is now available to fill out at Boone HS, yet has not been d for Jordan. It is due by 08-31-2021.	PROGRESS REPORT 1 Ends
Student Info			nline Form for J	Sun Sep 13, 2020
Schedule			[+] Show More	PROGRESS REPORT 1 Ends
Discipline				
Test Scores				
Student Services	\$			
Graduation Requirements				
Academic History				
Portfolio				
Health Info				
Login History				

A. Home Page

The Family Access portal is organized into 16 tabs which displays important information about the student. Tabs include *Home, Online Forms, Calendar, Gradebook, Attendance, Student Info, Schedule, Discipline, Test Scores, Student Services, Graduation Requirements, Academic History, Portfolio, Health Info, and Login History.* Parents/guardians will select a tab to show more information about the student. *Home* is the default tab which displays *All Students, Upcoming Events, Calendar, User Name, My Account, and Exit.*

Navigation	Description
1. Home	Displays the default page.
2. All Students	View one or all students in household.
3. Family Name	Displays the user's name.
4. My Account	Provides the contact information of the family. Changes must be processed at the student's school.
5. Exit	Closes Family Access.
6. District Links	Displays important District Links.
7. Wall	Displays District Announcements, Online Forms, Unread Messages, and other alert information.
8. Upcoming Events	Displays the district dates for each student.
9. Calendar	Provides a daily, weekly or monthly view.

B. District Links

District Links will be available via a drop-down menu. These links may redirect internally to important OCPS information or externally to sites such as the *Cambium Family Portal*, where student state assessment scores can be viewed.

State Assessment Scores - Cambium Family Portal

The portal will display state assessment scores for FSA Grade 3 Reading, FSA ELA Grades 4-10, FSA Mathematics Grades 3-8, FSA End-of-Course (EOC) Exams – Algebra 1 and Geometry, NGSSS End-of Course (EOC) Exams – Biology, Civics, and United States (US) History, and the Statewide Science Assessment.

1. Select District Links.

- 2. Select a **Student** to view state assessment scores. A separate link will be available for each student.
- 3. Review student state assessment scores.

	amily Access	My Account Exit
Home Online Forms	An Online Ferm is new evailable to fill out	Links ssessment Scores ssessment Scores
	Statewide Assessments Family Portal	E Sign Dat
	Scores for School Year	October 2015 O
		Child's Most Recent Test aken: Test Window: Score:
	425 427 427 518 552 575 244 Inter 1 Inter 2 Inter 3 Inter 4 Inter 5 575 Your student has	334 359 362 378 412 Junie 2 Junie 3 Junie 4 Junie 5 412 Iudent has

C. Online Forms

The Online Forms tab allows Guardians to complete district forms for their student(s). Online Forms can also be accessed from the Wall. Reference Table 2A Online Forms Tab.

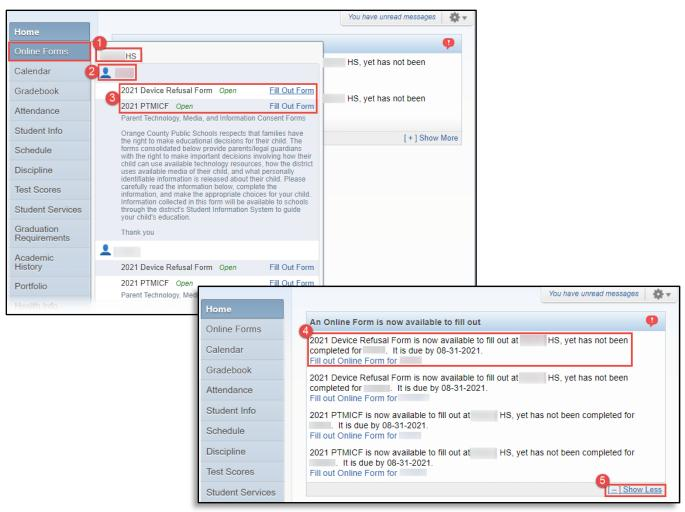


Table 2A. Online Forms Tab

Navigation	Description
1. School	Online Forms will be organized by School and Student.
2. Student Name	Student Name will display next to available forms.
3. Form Information (Online Forms tab)	Online Form details and status (Open or View).
4. Form Information (Home Page)	Hyperlink to complete each District Form.
5. Show More / Less	Expand and collapse the messages on the Wall.

Device Refusal Form Features

The *Device Refusal Form* is required to be completed <u>ONLY</u> if the Guardian(s) are refusing to accept the device being provided by the district. Reference *Table 2B Device Refusal Form*.

2021 Device Refusal Form	
1	
Step 1. 2021 Device Refusal Form (Required)	1. 2021 Device Refusal Form
Print 2 View Full Screen	2. Complete 2021 Device Refusal Form
OC Orange County Public Schools	Previous Step Next Step
PS Device Refusal Form	5 Close and Finish Later
Orange County Public Schools respects that families have the right to make educational decision will provide digital access to your student to complete his/her school work in person or via ren	
Please acknowledge below that you refuse to accept the device being provided by the distr	
Device Refusal Acknowledgement 🔽	
 Bring Your Own Device (BYOD) or You're requesting to utilize traditional curriculum Please visit the website byod.ocps.net for more information and guidance on BYOD 	
I request: 🔽 🗸	
Request Date:	
If you have selected BYOD then please answer the following questions; otherwise enter N	
Device Type: (make/model) i.e., Make: Toyota / Model: Camry	
Make:	
Model:	
Complete Step 1 and move to Step 2	

Note: To translate an *Online Form* or other information within *Skyward Family Access*, use your web browser's built-in translate function.

Table 2B. Device Refusal Form

Navigation	Description
1. Student Name and School	The form will display the Student and School.
2. Form Information	Form information that is required to complete and submit.
3. Form Components	The form details will display in this area, indicating progress in completing the form.
4. Previous / Next Step	Select to navigate between Form Components.
5. Close and Finish Later	Select to save progress and complete at a later date/time.
6. Complete Step and Move	Select to navigate between Form Components.
7. View / Exit Full Screen	Select to open or close form in a full window.

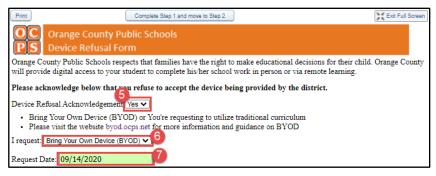
Complete Device Refusal Form

- 1. Select Online Forms.
- 2. Verify Student.
- 3. Select Fill Out Form for the Device Refusal Form.
- 4. Select View Full Screen.

Home		
Online Forms	нз	
Calendar	2	
Gradebook	3 2021 Device Refusal Form Open Fill Out Form	
Attendance	2021 Device Refusal Form	
	O HS)	
	Step 1. 2021 Device Refusal Form (Required)	1. 2021 Device Refusal Form
	Print View Full Screen	2. Complete 2021 Device Refusal Form
	OC Orange County Public Schools Device Refusal Form	Previous Step Next Step Close and Finish Later
	Orange County Public Schools respects that families have the right to make educational decision	

Note: When in View Full Screen, DO NOT select Close Window X, as this will close Skyward Family Access completely. Also, when in View Full Screen, the Complete Step and Move button will now appear at the top of the screen.

- 5. Select Yes or No for Device Refusal Acknowledgement.
- 6. Select Bring Your Own Device (BYOD) or Traditional Curriculum for Request.
- 7. Enter Request Date (MM/DD/YYYY).



Note: If *Traditional Curriculum* was select for *Request*, enter **N/A** for the *Make*, *Model*, *Serial Number*, and *MAC Address* fields. These fields must be completed to complete the form.

- 8. Enter device **Make**, **Model**, **Serial Number**, and **MAC Address**. Instructions on how to locate a *MAC Address* can be found <u>here</u>.
- 9. Verify **Guardian Address** and **Phone Number**. If the information is incorrect, please contact the school's registrar to update.

If you have selected BYOD then please answer the following questions; otherwise enter N/A for each of the answer
Device Type: (make/model) i.e., Make: Toyota / Model: Camry
Make:
Dell
Model:
Labitude 5490
Serial Number:
3638311111111
MAC Address: www.wikihow.com/Find-the-MAC-Address-of-Your-Computer
9C-35-5B-5F-XX-XX
Guardian Address:
ORLANDO FL 32806
Guardian Phone: (352)

10. Select Complete Step 1 and move to Step 2.

Print Complete Step 1 and move to Step 2	Exit Full Screen
OC Orange County Public Schools	
PS Device Refusal Form	
Orange County Public Schools respects that families have the right to make educational decisions for their or will provide digital access to your student to complete his/her school work in person or via remote learning.	hild. Orange County
Please acknowledge below that you refuse to accept the device being provided by the district.	

Note: When completing a form outside of *View Full Screen*, users can also select **Next Step** or the **Form Component** to move on.

- 11. Select Submit Device Refusal Form.
- 12. Verify the form was successfully completed.

Home	2021 Device Refusal Form	
Home	P	rint
Online Forms	Step 2. Complete 2021 Device Refusal Form (Required)	1. 2021 Device Refusal Form
Calendar	By completing 2021 Device Refusal Form, you are confirming that the Steps below have been finished. Are you sure you want to complete 2021 Device Refusal Form for ?	Completed 09/14/2020 11:14am 2. Complete 2021 Device Refusal
Gradebook	Review 2021 Device Refusal Form Steps	Form
Attendance	Step 1) 2021 Device Refusal Form Completed 09/14/2020 11:14am	Previous Step Next Step
Student Info	Guardian Name: Guardian Address: ORLANDO, FL 32806	Close and Finish Later
Schedule		
Discipline	Submit 2021 Device Refusal Form	
Test Scores	O HS)	
	2021 Device Refusal Form was successfully completed and submitted to the	e district for on Mon Sep 14, 2020 11:1
	Go back to review completed steps	
	Mark 2021 Device Refusal Form as not completed and make changes	

Edit Completed Form

- 1. Select Online Forms.
- 2. Select **View** for the applicable form.
- 3. Select Mark Form as not completed and make changes.

	2021 Device Refusal Form			
Home 1		Print		
Online Forms		ired)	1. 2021 Device Refusal Form	
Calendar	1 0	at the Steps below have been finished.	Completed 09/14/2020 11:50am 2. Complete 2021 Device Refusal	
Gradebook	2021 Device Refusal Form View		Form	
Attendance	Completed, 09/14/2020 11:50am 2021 PTMICF Open Fill Out Form	Completed 09/14/2020 11:50am	Previous Step Next Step	
Student Info	Parent Technology, Media, and Information Conser	vice Refusal Form	3	
			Print Mark as not completed and make change	IS
		Complete 2021 Device Refusal Form (Re leting 2021 Device Refusal Form, you are confirming sure you want to complete 2021 Device Refusal Form		1. 2021 Device Refusal Form Completed 09/14/2020 11:50am
		v 2021 Device Refusal Form Steps		2. Complete 2021 Device Refusal Form
	Step 1)	2021 Device Refusal Form	Completed 09/14/2020 11:50am	Previous Step Next Step

4. Select **Form Component** or **Previous Step** to navigate to form information that needs to be updated.

2021 Device Refusal Form	
	Print
Step 2. Complete 2021 Device Refusal Form (Required) By completing 2021 Device Refusal Form, you are confirming that the Steps below have been finished. Are you sure you want to complete 2021 Device Refusal Form for	1. 2021 Device Refusal Form √ Completed 09/14/2020 11:14am 2. Complete 2021 Device Refusal
Review 2021 Device Refusal Form Steps Step 1) 2021 Device Refusal Form Completed 09/14/2020 11:14am	Form Previous Step Next Step
Guardian Name: Guardian Address: ORLANDO, FL 32806	Close and Finish Later
Submit 2021 Device Refusal Form	

- 5. Select Edit.
- 6. Update information as applicable.
- 7. Select **Complete Step and move** to make remaining updates and resubmit.

Print 6 Edit Step 1	Exit Full Screen
OC Orange County Public Schools PS Device Refusal Form	
Orange County Public Schools respects that families have the right will provide digital access to your student to complete his/her schoo	
	Complete Step 1 and move to Step 2 Complete Step 2 Complete Step 2 and move to step 3 Complete Step 2 and move to step 3
l	3638311111111

Parent Technology, Media, and Information Consent Form (PTMICF) Features

The *PTMICF* is required to be completed for all students. Reference *Table 2C PTMICF*.

Step 1. 2021 Student Technology Acceptable & Responsible	e Use Agreement (Required)	District Message
Print	View Full Screen	1. 2021 Student Technology Acceptable & Responsible Use Agreement
OC Orange County Public Schools PS Student Technology Acceptable & Res	ponsible Use Agreemer	2. 2021 Model Release Form - Consent, Waiver, and Release 3. 2021 Public Notice of Parent Rights - Student Records
DCPS is committed to providing a safe, positive, productive, and nurturing educational environment. OCPS believes that all students should have access to echnology (e.g. software, Internet, and network access) when they act in a responsible, efficient, courteous, and legal manner. Educational Purpose Echnology access has been established for educational purposes and will be consistent with the district's curriculum and the Florida Standards. The term 'educational purpose' includes academic activities that directly improve upon 21st sentury skills such as creativity, innovation, critical thinking, problem solving, communication, and collaboration As a student, I will: Use technology for educational purposes • Follow the Code of Student Conduct Rules • Follow local and state laws As a student, I will: • Use district technology for commercial purposes • Offer, provide, or purchase products or services using any OCPS resource Students will have district-supervised access to the Internet through the classroom, media center, or computer lab. In accordance with Children's Internet Protection Act (CIPA) and Children's Online Privacy Protection Act (COPPA), all DCPS web access is filtered. However, this does not preclude the possibility that nappropriate sites are not blocked.	Report anyone who tries to use to or other OCPS employee Tell a teacher or other OCPS emme uncomfortable As a student, I will <u>not: Log</u> in to any account other than Use OCPS technology to engage for a drug sale, the purchase of a threatening the safety of another Cyber-stalk or cyberbully anoth Coerce or extort another person Makes threats of violence or hat Inappropriate Language As a student, I will: Treat others with respect Use appropriate language Offer constructive criticism whe As a student, I will Use obscene, profane, lewd, vul language Harass another person Knowingly or recklessly commit a person or organization Share a privately sent message v message Share nrivate information about	4. Complete 2021 PTMICF 5 Previous Step Next Step 6 Close and Finish Later

Note: To translate an *Online Form* or other information within *Skyward Family Access*, use your web browser's built-in translate function.

Navigation	Description
1. Student Name and School	The form will display the Student and School.
2. Form Information	Form information that is required to complete and submit.
3. District Message	Link to the District Statement regarding the <i>PTMICF</i> and how the forms have been consolidated.
4. Form Components	The form details will display in this area, indicating progress in completing the form.
5. Previous / Next Step	Select to navigate between Form Components.
6. Close and Finish Later	Select to save progress and complete at a later date/time.
7. Complete Step and Move	Select to navigate between Form Components.
8. View / Exit Full Screen	Select to open or close form in a full window.

Complete PTMICF

- 1. Select Online Forms.
- 2. Verify **Student**.
- 3. Select Fill Out Form for the PTMICF.
- 4. Review District Message.
- 5. Select Next.



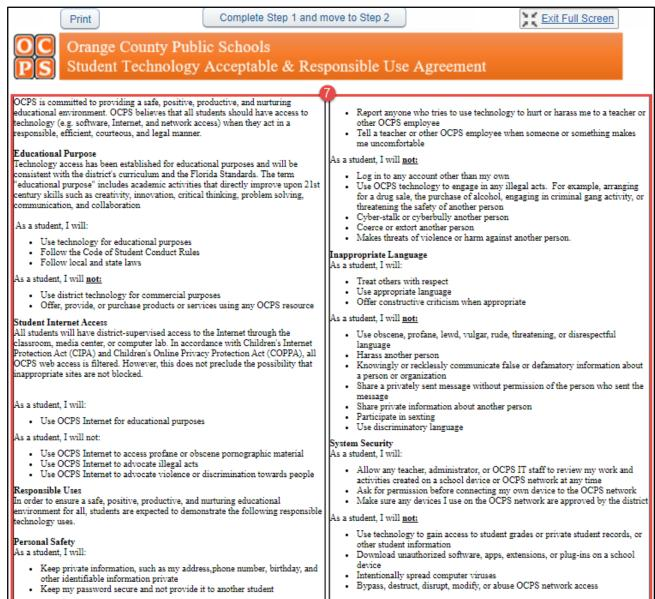
6. Select View Full Screen.

2021 PTMICF		
Step 1. 2021 Student Technology Acceptable & Responsible	e Use Agreement (Required)	District Message
Print	6 View Full Screen	1. 2021 Student Technology Acceptable & Responsible Use Agreement
OC Orange County Public Schools PS Student Technology Acceptable & Res	2. 2021 Model Release Form - Consent, Waiver, and Release	
PS Student reemology Acceptable & Res	ponsible Ose Agreement	3. 2021 Public Notice of Parent Rights - Student Records
OCPS is committed to providing a safe, positive, productive, and nurturing educational environment. OCPS believes that all students should have access to	Report anyone who tries to use techn	4. Complete 2021 PTMICF
reductional environment. Occasion of environment and students should have access to technology (eg. software, Internet, and network access) when they act in a responsible, efficient, courteous, and legal manner.	theport anyone who these to use techn other OCPS employee Tell a teacher or other OCPS employ me uncomfortable	Previous Step Next Step
Educational Purpose Technology access has been established for educational purposes and will be consistent with the district's curriculum and the Florida Standards. The term	As a student, I will <u>not:</u> Log in to any account other than my 	Close and Finish Later

Note: When in View Full Screen, DO NOT select Close Window A sthis will close Skyward Family Access completely. Also, when in View Full Screen, the Complete Step and Move button will now appear at the top of the screen.



7. Review Section 1 of the Student Technology Acceptable and Responsible Use Agreement.



- 8. Review Section 2 of the Student Technology Acceptable and Responsible Use Agreement.
- 9. Verify the Acknowledgement Statement is selected.
- 10. Select Yes or No to Social Media Usage (HS ONLY).
- 11. Select Complete Step 1 and move to Step 2.

Print Complete Step 1 and	move to Step 2
OC Orange County Public Schools PS Student Technology Acceptable & Resp	ponsible Use Agreement
Plagiarism and Copyright	
As a student, I will:	An individual search will be conducted if there is reasonable suspicion that students have violated this Agreement, OCPS Policies, the Code of Student Conduct, or the law. The investigation will be reasonable and related to the suspected violation.
 Credit my sources when I am using other people's files, information, images, or other material Respect the work of other students and people As a student. I will not: 	Due Process
 As a student, I will <u>not:</u> Submit another person's files, information, images, or material and claim it as my own Assist another student in plagiarizing Illegally download and/or share files online Copy, damage, or delete the work of other students 	Administrators will cooperate fully with local, state, or federal officials in any investigation related to any illegal activities conducted through OCPS network access. If the violation also involves a violation of the Code of Student Conduct, it will be handled in a manner described in that document.
Student Rights Free Speech Student rights to free speech, as set forth in the Code of Student Conduct, also apply to communication on the Internet and World Wide Web. The OCPS Internet is considered a limited forum, similar to a school newspaper, and therefore OCPS may restrict speech for valid educational reasons. However, speech will not be restricted on the basis of a disagreement with the opinions a student expresses.	Limitation of Liability OCPS makes no guarantee that the functions or the services provided by or through the OCPS network will be error-free or without defect. OCPS will not be responsible for any damage suffered, including but not limited to, loss of data or interruptions of service. Students are responsible for making a backup copy of all files upon graduation or leaving the school. OCPS is not responsible for the accuracy or quality of the information obtained through or stored on the network. OCPS will not be responsible for financial obligations arising through the unauthorized use of the network as the result of intentional misuse.
Search and Seizure Parents and legal guardians have the right to request to see the contents of their student's files residing on any district-owned storage. OCPS will cooperate fully with local, state, or federal officials in any investigation related to any illegal activities conducted on the OCPS network.	Violation or abuse of electronic and Internet or communication devices or any School Board adopted policy related to the use of telecommunication or electronic devices may result in discipline in accordance with the Code of Student Conduct. OCPS administrators have sole discretion to determine whether any electronic communication, image, or illustration violates this agreement and the Code of Student Conduct.

PARENT/LEGAL GUARDIAN AGREEMENT

Your child reads and signs the agreement above each time they log on to a district computer.

I understand that individuals and families may be held liable for violations. I understand that some materials on the Internet may be objectionable and that, even though OCPS uses a filtering system to block as many of these sites as possible, no filtering system is capable of blocking 100% of the inappropriate material on the Internet.


I consent to the use of approved social media platforms for the purpose of educational activities (HS ONLY) Yes 🗸



- 12. Verify Student Name in the Model Release Form Consent, Waiver, and Release.
- 13. Select Yes or No to Likeness Usage.
- 14. Select Complete Step 2 and move to Step 3.

Print	14 Complete Step 2 and move to Step 3	Exit Full Screen
	nty Public Schools ise Form Consent, Waiver, and Release	
videos, on Facebook, on ou for your child lo be in OCP.	ians: We promote Orange County Public Schools ("OCPS") r website, in the newspaper, and by any other means availab S informational or promotional sites or materials for curren	ble. This form gives us your permission it or future use.
Orange County, Florida (the do hereby consent, authoriz: employees, and representati "Images") of the Student, ar media now known and in th	benefits to be derived from the furtherance of 12 ducation "Board"), (I) (We), personally and on behalf of O e and grant permission to the Board and OCPS and their res ves of each to take photographs, video, footage, or likeness id do further consent that such images may be broadcast or e future including, but not limited to, local newspapers, the tia or any duplication of same for any purposes the Board and	pective members, superintendent, agents, es with or without sound (collectively, published in perpetuity by all public Internet, websites, online, television, or
negatives, reproductions, or right to compensation for th not to sue, indemnifies, and and representatives and assi persons or property, causes	(I) (We) give to the Board and OCPS all right, title, and in copies of the Images and waive any and all right to approve e publication or other use of the Images. The parent or legal holds harmless the Board and OCPS and the respective mer gns of each (collectively, the "Released Parties") from any a of action, threats of litigation, loss, costs, expenses (includin om or in any way related to the use of the Images.	e of the use of the images and waive any l guardian releases, discharges, covenants mbers, superintendent, agents, employees, and all claims, damages, injuries to
	PARENT/LEGAL GUARDIAN AGREEMEN	NT
	ographs, video, footag <u>e, or like</u> nesses with or without so current or future use. Yes 13	und in OCPS informational or

- 15. Select Yes or No to Release of Directory Information.
- 16. Select Complete Step 3 and move to Step 4.



17. Select Submit PTMICF.

18. Verify the form was successfully completed.

Print Step 4. Complete 2021 PTMICF (Required) District Message By completing 2021 PTMICF, you are confirming that the Steps below have been finished. District Message Are you sure you want to complete 2021 PTMICF for ? 1. 2021 Student Technology Review 2021 PTMICF Steps Completed 09/14/2020 12:52pm Step 1) 2021 Student Technology Acceptable & Responsible Use Agreement Completed 09/14/2020 12:52pm Step 3) 2021 Public Notice of Parent Rights - Student Records Completed 09/14/2020 12:58pm Guardian Name: Guardian Address: Completed 09/14/2020 12:58pm 1 Submit 2021 PTMICF 4. Completed 09/14/2020 12:58pm	021 PTMICF			
Are you sure you want to complete 2021 PTMICF for ? Review 2021 PTMICF Steps Step 1) 2021 Student Technology Acceptable & Responsible Use Agreement Step 2) 2021 Model Release Form - Consent, Waiver, and Release Step 3) 2021 Public Notice of Parent Rights - Student Records Guardian Name: Guardian Address: 0RLANDO, FL 32806 17		Print		
Review 2021 PTMICF Steps Agreement Step 1) 2021 Student Technology Acceptable & Responsible Use Agreement Completed 09/14/2020 12:52pm Step 2) 2021 Model Release Form - Consent, Waiver, and Release Completed 09/14/2020 12:58pm Step 3) 2021 Public Notice of Parent Rights - Student Records Completed 09/14/2020 12:58pm Guardian Name: Guardian Address: ORLANDO, FL 32806 Completed 09/14/2020 1:06pm	Step 4. Complete 2021 PTMICF (Required)		District Message	
Review 2021 PTMICF Steps Completed 09/14/2020 12:52pm Step 1) 2021 Student Technology Acceptable & Responsible Use Agreement Step 2) 2021 Model Release Form - Consent, Waiver, and Release Step 3) 2021 Public Notice of Parent Rights - Student Records Completed 09/14/2020 12:52pm Completed 09/14/2020 12:58pm Completed 09/14/2020 12:58pm Guardian Name: Guardian Address: ORLANDO, FL 32806 Step 3	By completing 2021 PTMICF, you are confirming that the Steps below Are you sure you want to complete 2021 PTMICF for ?	v have been finished.	Acceptable & Responsible Use	
Step 2) 2021 Model Release Form - Consent, Waiver, and Release Completed 09/14/2020 12:58pm Step 3) 2021 Public Notice of Parent Rights - Student Records Completed 09/14/2020 12:58pm Guardian Name: Guardian Address: ORLANDO, FL 32806 ORLANDO, FL 32806	Review 2021 PTMICF Steps			
Guardian Name: Guardian Address: ORLANDO, FL 32806 17 Rights - Student Records Completed 09/14/2020 1:06pm	Step 2) 2021 Model Release Form - Consent, Waiver, and Release	Completed 09/14/2020 12:58pm	Consent, Waiver, and Release	
Submit 2021 PTMICF 4. Complete 2021 PTMICF		EL 32806	Rights - Student Records	
	Submit 2021 PTMIC	F	4. Complete 2021 PTMICF	
	2021 PTMICF was s	uccessfully completed and submitted to	the district for on Mon Sep 1	14, 2020 1:09pm by
2021 PTMICF was successfully completed and submitted to the district for on Mon Sep 14, 2020 1:09pm by	Go back to review c	completed steps		
Go back to review completed steps	Mark 2021 PTMICF	as not completed and make changes		

For instructions on how to Edit the PTMICF Forms, reference **B. Online Forms – Edit Completed Form**.



D. Calendar

The *Calendar* tab provides a student's assignments and district dates. Events are linked to show additional information in a dialog box. *Reference Table 3 Calendar Tab*.

Home	Today]	August	2018	5 Cal	endar Display	Month Week	Day
Online Forms	Sun	Mon	Tue	Wed	Thu	Fri	Sat	
Calendar	29		č	1 Evaluation Started Evaluation Permission	2	1	3	4
Gradebook				Parent Consent			(2)	
Attendance	5	6		Er begin				11
Student Info	Ű		· · ·		Education IEP Info (hen: Wed, Aug 1st, 20			
Schedule				IEP Begin D	ding: CHARLES Date: 08/01/2018	1000		
Discipline	12	13	14	IEP End I IEP Mana	Date: 07/31/2019 ager:			18
Test Scores	(1st Day of School (0300) MIDTERM 1 Starts			6	Export to Perso	onal Calendar	
Student Services		TERM 1 Starts				<u> </u>		

Table 3A. Calendar Tab

Description	Description
1. Calendar Tab	Offers month, week, and day views and includes color coded assignments and events. Toggle through each month with arrows. The "Today" button will return users to the current date.
2. Calendar Icon	Provides a calendar view.
3. Printer Icon	Prints the calendar.
4. Calendar Event	Calendar event links show more information on student's schedule.
5. Calendar Display	Link allows user to set colors for the events, change default calendar display, and hide weekends. <i>Reference Table D. 2 Calendar Display</i>
6. Export to Personal Calendar	Allows families and students to link the calendar event to their own personal electronic calendar.
7. Month, Week, Day Tabs	User can view calendar by Month, Week, or Day.

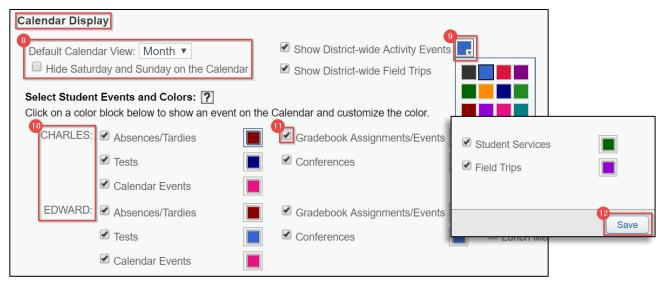


Table 3B. Calendar Display

rabie SBI calendar Bispiay	
Navigation	Description
8. View Options	Change default calendar view option and hide weekends.
9. Color Box	Select the color box drop down arrow to access the color palette and choose new color
	option.
10. Student Events	Allows families to select a color for each student.
11. Check Box	Check box to show event on calendar.
12. Save Button	Families must select Save button to save changes.

E. Gradebook

The *Gradebook* tab displays a student's semester/final grades, progress reports, citizenship scores, missing assignments, homework, and grade point average (GPA). Students who attend multiple schools will have multiple gradebooks. Both high school and middle school students will have a GPA. *Reference Table 4 Gradebook Tab.*

	Family Access						My	Account	Email	History	Exit
SKYWARD"	All Students										
Home											
Online Forms	rigit school										
Calendar											
Gradebook	Missing Assignments (Show All)										
Attendance	has 1 missing assignment: Due: 11/14/2018 Unit 4, ADV PL SPANISH	LIT (Period 1)	lan								
Student Info	A										
Schedule	Class Grades								d to the ex		un in bala
Discipline	EDWARD High School) Display Optio	กร	0					ades poste	urrent gra	des are hi	phlighted.
Test Scores	Class - CAR EXPS	CP1	PR1 CR1	RC1	CP2	PR2	R2 RC2	S1	CP3	PR3	CR3
Student Services	Period 6 (12:30 PM - 1:20 PM)		Citizen 2			A	95	95			
Graduation	Unit 4 Worksheet Due: 11/14/2018 (RC2)						89				_

Table 4. Gradebook Tab

Navigation	Description
1. Students	Use the drop down arrow to select a specific student if there is more than one in the household.
2. Missing Assignments	Missing Assignments area shows date, class info, and teacher. This area displays the number of
	assignments missing as marked by the teacher in the gradebook.
3. Class Grades	Class information is viewed in the Class table with the course information, meeting times,
	assignments, teacher's name, and a grade for a specific term. A missing assignment will appear
	at the top of the Gradebook area in the Missing Assignments area once marked by the teacher.
4. Printer Icon	Use the printer icon to print gradebook.
5. Display Options Link	Display Options area is used to view All Grades, Current Grades, or Previous and Current Grades.
6. Course Tabs	The course tabs label citizenship scores, progress reports, report cards and semester grades. The
	last tab shows the final grade for each course. Hovering over the tab with the cursor will allow a
	label to appear with the tab description.

F. Attendance

The *Attendance* tab displays absences and tardies for the current date displayed, as well as for prior dates. Absences will be displayed by periods and classes missed. Families will select on the course to view additional information regarding the class, such as the meeting time. *Reference Table 5 Attendance Tab*.



Table 5. Attendance Tab

Navigation	Description
1. Today's Attendance	Shows current date of attendance and tardies.
2. Attendance Details	Provides student's name, school, past dates, type of attendance, period, and class.
3. YTD Period Totals	(Year-to-Date Period Totals) Provides a chart of the Excused and Unexcused Absences and/or
	Tardies.

G. Student Info

The *Student Information* tab shows the student's demographic information, community service hours (for high school only), homeroom (for elementary students only), family information, and emergency contacts. *Reference Table 6 Student Info Tab*.

SKYWARD	amily Access	۲		100000	My Account	Email History Exit
Home	Student Information	ert Information				
Online Forms		2019_1879@skytest.com	1	Phone: (3	High School 352) 123-4567 Principal	Lucas
Calendar	Call:	(555) 555-7589 (57 FORD ST)	Grade: 1		
Gradebook		57 FORD ST SCRAMBLEVILLE, WI 59	9999			
Attendance			View Fami	llies		
Student Info	Gender: Male	Age (Birth	day):			
Schedule	Language: English Other ID: 0000000578	Graduation Community Set	Year: 2019 rvice: 0.00 Hours			
Discipline	Emergency Contacts	Primary Phone	Second Phone	Third Phone	Employer's Phone	Home Email
Test Scores	(Mother)	(555) 555-7589				

Table 6. Student Info Tab

Navigation	Description
1. Student	Use the drop down arrow to select a specific student if there is more than one in the household.
2. Critical Alert	Alert Information will display your student's allergies or other critical information.
3. Student's School	The student's school information is provided in this area. Only elementary school students will
	see homeroom information.
4. Family Information	The student's family information is shown in the link.
5. Community Service	Community Service hours are displayed for high school students only.
6. Emergency Contacts	Emergency Contacts for student are displayed.

H. Schedule

The Schedule tab provides information about a student's schedule of classes. Reference Table 7 Schedule Tab.

	Schedule				
Home	0				
Online Forms	Currently Schedu	led Class Mon Nov 19, 201	18 10:38am		
onine ronna	Next sche	duled class Period 6 CAR E	(PS begins at 12:34 PM		
Calendar		•			
Gradebook	(High School) Display Optic	ons Current Year 👘 Weekday	By Term Matrix	The current term is highlighted
	2018 - 2019 Print Schedule	Term 1	Term 2	Term 3	Term 4
Attendance	Print Schedule	(08/13/18 - 10/12/18)	(10/16/18 - 12/20/18)	(01/07/19 - 03/14/19)	(03/25/19 - 05/29/19)
Student Info	Period 6	CAR EXPS	CAR EXPS	CAR EXPS	CAR EXPS
	(12:34 PM - 1:24 PM)	Days M,T Room 01 Florida High Sc			
Schedule		Florida High Sc	Pionda nigh Sc	Fiolida riigh Sc	Fiolida high SC

Table 7. Schedule Tab

Navigation	Description
1. Current Schedule	Displays currently scheduled class.
2. Display Options	Display options allow families to view current or all terms (grading periods).
3. Views	Families will view schedule by weekday or by term (Matrix).
4. Print Schedule	Families can print student schedules.
5. Class Information	Displays the class details.

I. Discipline

The *Discipline* tab displays a student's offense and assigned action once the specific data has been entered. *Reference Table 8 Discipline Tab.*

Today's Discipline: Wed N	ov 28, 2018					YTD Offense Tot
(School)				1.3 1.3 0.5	21
Date/Time	Offense	Location (School)		c	Officer 0.0	
Tue Oct 9, 2018 12:00pm	Cheating	Computer Lab (Scho	ol)	0.1	
View Action(s) Taken	ction(s) Taken fo	or Cheating offense:				8
	Date	Action Taken (Status)	Officer	Suspension	Required / Se	rved
				None	0 Hour / 0 Hou	

Table 8. Discipline Tab

Navigation	Description
1. Today's Discipline	Displays student's current discipline offense(s).
2. Offenses	Displays all offenses by date, type of offense, location, and officer (school administrator).
3. Action Taken	Displays the date and action taken for the offense(s).
4. YTD Offense Totals	(Year-to-Date Offense Totals) Provides a chart of the year-to-date offense totals.

J. Test Scores

The Test S cores tab displays test and detailed scores completed by the student. Reference Table 9 Test Scores Tab.

Home	Test Scores						
Online Forms	1 Test Date	Test	Editic	n Level	Form		
Calendar	10/16/2019	SAT-SATMarch2016andBeyond (Show Scores)	2	SAT Scores	for EDWA	RD	(
Gradebook	07/15/2019	FSAGE-FSAEOCGeometry (Show Scores)					
Gladebook	05/16/2019	NGUSH-NGSSSEOCUSHistory (Show Scores)		Section: AD	MIN - ADM	IN	
Attendance	03/06/2019	SAT-SATMarch2016andBeyond (Show Scores)			SCHOOL	TEST	
Student Info	05/16/2018	PERT (Show Scores)				GRADE	
Schedule	04/26/2018	NGBIO-NGSSSEOCBiology (Show Scores)		(1) ADMIN			
	04/23/2018	FSAEA-FSAEOCAlgebra1 (Show Scores)					
Discipline	04/17/2018	FSELA-FSAEnglishLanguageArts (Show Scores)		Section: SC	ORES - SC	ORES	
Test Scores	11/30/2017	PERT (Show Scores)				SCALE	ACH LEVEL
						JOOKE	AGHEEVEE
				(1) LANGU/	AGE ARTS		

Tahle 9	Test Scores	Tah
TUDIC J.	IEST SCOLES	rub.

Navigation Description	
1. Test Scores	Displays all test taken by student.
2. Show Scores Link	Displays detailed score information about test.

(2) READING

K. Student Services

The *Students Services* tab displays the student's current IEP and Section 504 exceptionalities and accommodations. Families are able to view Previous IEP and Section 504 information for students. Selecting **Display Options** provides student's *Evaluation Information* with student's IEP and 504 accommodations. *Reference Table 10 Student Services Tab.*

Home	Student Services								
nome	Unread Forms								
Online Forms	has 0 unread forms.								
Calendar									
Gradebook	Display Options Current Evaluation	ation Info							
Attendance		Case Manager:	2 Consent Information						
Student Info	Evaluation Information		Evaluation Permission:						
Schedule	Type of Evaluation:	Initial Evaluation	District Received:	Tue Jul 24, 2018					
Discipline	Evaluation Start:	Tue Jul 24, 2018	Placement Consent:						
	Case Due:	Fri Oct 12, 2018							
Test Scores	Evaluation Completed:		Exceptionalities						
Student Services	Next Evaluation:	Sat Jul 24, 2021	Specific Learning Disability (Primary)						
Graduation			Gifted						

Navigation	Description
1. Evaluation Information	Displays the student's Evaluation, Evaluation Start Date, Evaluation Completed, and Next Evaluation.
2. Consent Information	Displays students Evaluation Permission, District Received, Placement Consent, and dates.
3. Exceptionalities	Exceptionalities will display in this location.
4. Display Options	Select Display Options to View IEP from previous years.

L. Graduation Requirements

The Graduation Requirements tab of Family Access allows Families to view student's progress for either Middle School Academic Plans or High School Graduation Plans. Reference Table 11 Graduation Requirements.

ligh School							
	Graduation Requirements						
Home	- 24 Credit Standard Grad Plan	View All Courses					
Online Forms	Coursework Requirement Area	Required	Complete	In Progress	Scheduled	Remaining	Status
Calendar	Total	24.000		6.000		24.000	In Progress
Gradebook	English (View Courses)	4.000		1.000		4.000	In Progress
	Mathematics	4.000		1.000		4.000	In Progress
Attendance	Algebra I (View Courses)	1.000		1.000		1.000	In Progress
Student Info	Geometry	1.000				1.000	
Schedule	Mathematics Electives	2.000				2.000	
Dissipling	Science	3.000		1.000		3.000	In Progress
Discipline	Biology 1 (View Courses)	1.000		1.000		1.000	In Progress
Test Scores	Equally Rigorous Science	2.000				2.000	
Student Services	World History	1.000				1.000	
Graduation	US/American History	1.000				1.000	
Requirements	US/American Government	0.500				0.500	
Academic	Economics	0.500				0.500	
History	Fine and Performing Arts	1.000				1.000	
Portfolio	HOPE/Physical Education	1.000				1.000	

High School

Middle School

Graduation Requirements - Middle School Academic Plan View All Courses									
Coursework Requirement Area	Required	Complete	In Progress	Scheduled	Remaining	Status			
Total	12.000	8.000	4.000		4.000	In Progress			
Language Arts (View Courses)	3.000	2.000	1.000		1.000	In Progress			
Math (View Courses)	3.000	2.000	1.000		1.000	In Progress			
Science (View Courses)	3.000	2.000	1.000		1.000	In Progress			
Social Studies (View Courses)	3.000	2.000	1.000		1.000	In Progress			

Table 11. Graduation Requirements

Navigation	Description
1. Coursework Requirement Area	Displays the student's Required Coursework, Completed Requirements, In Progress Requirements, Scheduled (Current Year), Remaining Requirements, and Status.
2. View All Courses	Displays student's Current and Historical Coursework, along with credits Attempted and Earned.
3. View Courses	Displays student's specific Coursework Progress.

M. Academic History

The Academic History tab of Family Access allows families to view a student's prior year courses and grade information. Reference Table 12 Academic History.

Home	Academic History														
Online Forms	2019 - 2020, Grade 09														
Calendar	Class	Terms CF	1 PR1	CQ1	RC1	CR2	PR2	CQ2	RC2	S1	CR3	PR3	CQ3	RC3	CR4
Gradebook	Advanced Placement Human Geography	² Class Infe	,	72					77		0	с		с	
Attendance	Biology 1 Honors	Advance	d Placem	ent Hu	man Ge	ograph	y (Perio	d 6)			. 1	в		в	
Student Info	Creative Photography 1	Boon	HS									в	А	в	А
	English 1	Alphake	y / Sectio	n: 210	3400 / 1	MG						в	А	С	в
Schedule	Geometry	Cou	rse Lengt	h: Full	Year			Cr	edits: 1	.000.		С		в	
Discipline	Journalism 1		Curriculu	n: AP I	HUMAN	GEOG	Cou	urse Gra	ades: 9	9 - 12		С		С	
Test Scores	Orchestra 1	F	xplanatio	n Adv	anced F	Placeme	ot Hum	an Geo	oranhv			А		Α	
Student Services	Spanish 1		Aprili la la c		arrood i	laroonno	in india	an oco	Grobin					Α	
	2018 - 2019, Grade 08				Meetin	g Detail	Is								
Graduation Requirements	Class	Teach	er:	-								PR3	CR3	RC3	CP4
Acadomic	ALC 1 HON	Ro	m: 836			P	eriod:	6							
Academic History	2013 - 2223, Gendo 12														

- 1. Class Grading Terms The table below explains the different options that fall under the Class Grading Terms.
- 2. Class Info Provides details to include meeting times for the class selected

Navigation	Definition	Navigation	Definition
PR1	First Midterm Grade	PR3	3 rd Midterm Grade
CP1	1 st Citizenship Grade	CP2	3 rd Citizenship Grade
RC1	1 st Term Grade	RC3	3 rd Term Grade
PR2	2 nd Midterm Grade	PR4	4 th Midterm Grade
CQ1	2 nd Citizenship Grade	CQ2	4 th Citizenship Grade
RC2	2 nd Term Grade	RC4	4 th Term Grade
S1	1st Semester Grade	S2	2nd Semester Grade

Table 12. Academic History

N. Portfolio

The *Portfolio* tab displays a student's Report Cards and Attendance Letters. Families have the option to print duplicate report cards and attendance letters from this area.

	Portfolio - Attachments		
Home			
Online Forms	Description	Туре	Created
Calendar	7023-2019-2020 Report Card 4	Report Card 4	Mon Jun 15, 2020 9:08am
Gradebook	0111-2019-2020 Report Card 4	Report Card 4	Mon Jun 15, 2020 7:37am
	7023-2019-2020 Progress Report 4	Progress Report 4	Tue May 5, 2020 8:32pm
Attendance	0111-2019-2020 Progress Report 4	Progress Report 4	Tue May 5, 2020 6:41pm
Student Info	7023-2019-2020 Report Card 3	Report Card 3	Mon Mar 30, 2020 8:10am
Schedule	0111-2019-2020 Report Card 3	Report Card 3	Mon Mar 30, 2020 6:54am
Di la la	7023-2019-2020 Progress Report 3	Progress Report 3	Tue Feb 11, 2020 8:44pm
Discipline	0111-2019-2020 Progress Report 3	Progress Report 3	Tue Feb 11, 2020 5:57pm
Test Scores	0111-2019-2020 Report Card 2	Report Card 2	Wed Jan 15, 2020 8:42pm
Student Services	0111-2019-2020 Progress Report 2	Progress Report 2	Mon Nov 18, 2019 5:20pm
Graduation	0111-2019-2020 Report Card 1	Report Card 1	Tue Oct 29, 2019 3:14pm
Requirements	0111-2019-2020 Progress Report 1	Progress Report 1	Mon Sep 16, 2019 11:32pm
Academic History			
HISTOLY	Description	Туре	Created
Portfolio	0131-2019-2020 Report Card 4	Report Card 4	Mon Jun 15, 2020 8:31am
Health Info	0131-2019-2020 Progress Report 4	Progress Report 4	Tue May 5, 2020 7:42pm
Login History	0131-2019-2020 Report Card 3	Report Card 3	Mon Mar 30, 2020 7:36am
Login mistory	0131 2019 2020 Progress Poport 3	Dragross Dapart 3	Tuo Ech 11, 2020 8:14pm

O. Health Information

The Health Information tab provides health information related to the student. Families can click on View Details to see Health Conditions and Hearing/Vision Tests. Reference Table 13 Health Information.

Home	Health Information	n 🛋					
Home	Display Optio	ons Health Condit	ions				
Online Forms	Health Condition	School Year	School	Status	Treatment	Examined By	Referred By
Calendar	Seizure Disorder	2017-2018	Florida Elementary School	Active			
Gradebook							
misiory							
Portfolio							
Health Info							

Table 13. Health Information

Navigation	Description
1. Display Options	Provides a link to view a student's hearing and vision test results.
2. Show Tests	Displays the test result details including School Year, Date, School, Test, Examined By, and Referred By.
3. Results	This hyperlink provides detailed results.

P. Login History

The Login History tab provides the family's login history. The history information displays Date, Time, IP Address, and Areas Viewed. Reference Table 14 Login History.

	Login History				
Home					
Online Forms	Date	Time	IP Address	Product	Areas Viewed
Calendar	Tue Aug 18, 2020	7:36pm	99.	Family Access	2 View Areas
Gradebook	Fri Aug 14, 2020	4:28pm	99.	Family Access	View Areas
	Fri Aug 14, 2020	4:26pm	99.	Family Access	View Areas
Attendance	Sun Aug 9, 2020	10:55am	99.	Family Access	View Areas
Student Info	Sat Aug 8, 2020	8:11pm	99.	Family Access	View Areas
Schedule	Sat Aug 8, 2020	8:01pm	99.	Family Access	View Areas
Discipline	Sat Aug 8, 2020	7:57pm	99.	Family Access	View Areas
Discipline	Thu Jul 23, 2020	2:50pm	99.	Family Access	View Areas
Test Scores	Mon Jul 13, 2020	2:03pm	99.	Family Access	View Areas
Student Services	Thu Jul 9, 2020	2:57pm	99.	Family Access	View Areas
Graduation	Wed Jun 24, 2020	2:26pm	99.	Family Access	View Areas
Requirements					
Academic History					
Portfolio					
Health Info					
Login History					

Table 14. Login History

Navigation	Definition
1. Login History Sections	Provides Date, Time, IP Address, Product, and Areas Viewed.
2. View Areas	Provides the Area, Time, Student Name, and students School.